

we create the light of tomorrow

HOSPITALITY

climarlighting.com

INDEX

| INTRODUCTION | 004 |
|----------------------|-----|
| PRODUCT OVERVIEW | |
| TAILOR MADE EXAMPLES | 006 |
| STANDARD PRODUCTS | 800 |
| TAILOR MADE EXAMPLES | 014 |
| STANDARD PRODUCTS | |
| COLLECTIONS | 052 |
| WALL | 112 |
| SUSPENDED | 124 |
| FLOOR | 158 |
| TABLE | 166 |
| READING LIGHTS | 182 |
| RECESSED | 196 |
| EXTERIOR | 204 |
| SIGNAGE | 212 |
| MIRROR LIGHTS | 216 |
| A-Z GENERAL INDEX | 222 |
| REFERENCE PROJECTS | 224 |



CLIMAR and its excellence

Climar Lighting has been manufacturing and supplying reliable, efficient, high-quality lighting **since 1977**.

The company is proud to boast an obsessive eye for detail and quality of finishing, combined with a pragmatic touch for simplicity of installation. **Climar Lighting** has always believed and sought to improve with a view to different lighting perceptions.

The world of **Climar Lighting** is about history, ambiance and moments that last forever through lighting projects created with wisdom and passion for details. It is culture, it is the solution that combines human vision with particular attention to the emerging requirements of the future. The company's goal is to provide the most refined and sophisticated high-quality solutions for Hospitality Ambiances.



The conviction in its expertise

In addition to the range of lighting solutions presented in the **STANDARD PRODUCTS** chapter of this catalogue, **Climar Lighting** also accept requests on a daily basis that challenge its own essence, in the search for new concepts. Those challenges lead to bespoke lighting products developed for a wide variety of spaces. Some examples of bespoke projects can be found on the **TAILOR MADE EXAMPLES** chapter of this catalogue.

Climar Lighting is dedicated to the execution of ground-breaking lighting projects based on architectural design requirements. A creation process is essentially interdisciplinary and complex, involving different professionals:

Climar Lighting team and the client. Each project is crafted with authenticity and unique touch, in which each piece is a challenging and fascinating venture.

Climar commits itself to the impossible, with a conviction in its expertise.



TAILOR MADE EXAMPLES

CUBO

KOBBER-03









DIMPLE PAG **016** MOQ



PAG 018

PAG **024**



PAG **020**

KOBBER-02 PAG **022**



POP-UP PAG **026**

MOQ

PAG 028



DYNASTY PAG **030**



LUSH PAG 032

006 HOSPITALITY

AMELIE


TAILOR MADE EXAMPLES







GOCCIA PAG 034



CRISTAL LOVE PAG 038







QUEEN PAG 040

DIAMOND PAG 042

SOLARIS PAG 044





CYLIX PAG 046 ANAHORY PAG 048

MOQ - Minimum Order Quantity HOSPITALITY **007**

COLLECTIONS







NIU PAG 058



NOA PAG 062



SPHERE PAG 068



RUBY PAG 072



DOURO PAG 076



STYLUZ PAG 080



TR3 PAG 084



KRIZ PAG 088



ARCH PAG 090



SPAZZO PAG 092



VERSITY PAG 094



PAG **096**



MELI PAG 098



EVA PAG 100



GRATIA PAG 102

CIVETTA











MUSE PAG 108




FLEX PAG 110

WALL



STONE PAG 114



LEAF PAG 116



POZI PAG 118



CHESS PAG 120



WAVE

PAG **122**

MOQ - Minimum Order Quantity HOSPITALITY 009

SUSPENDED







FLOWIN PAG 128



COCO PAG 130




GRANDI PAG 132



TABRIGA PAG 134



RAY PAG 136



VOID PAG 138



GARLAND PAG 140



SPELL PAG 142



EDGY PAG 144



CONE PAG 146



TORCH PAG 148



FIORI PAG 150



GALERIA PAG 152



MEET PAG 154



ECO PAG 156

FLOOR







SCAPES

PAG **160**

SNUPY

PAG **162**

SUNSET

PAG **164**

TABLE









KLLAVE

PAG **168**

SWIRL

PAG **170**

BONN-01

PAG **172**

BONN-02 PAG **174**



 ${\sf MOQ}$ - Minimum Order Quantity





HOSPITALITY 011

READING LIGHTS

PAG **184**





МОО

PAG **186**

SOFTLED SF

МОО

PAG 188

SOFTLED RC



SOFTLED RO

PAG **190**

MOQ



STAR PAG 192



RECESSED



JAZZ PAG 198



KNIK PAG 200



O-LIGHT

PAG **202**

EXTERIOR







TREE PAG 206

LUNA PAG 208

TEMPLUS PAG 210

SIGNAGE







SIGNAGE 210 PAG 214

MIRROR LIGHTS



LINEAR SHAPE PAG 218



CURVE SHAPE PAG 218

MOQ - Minimum Order Quantity HOSPITALITY 013



TAILOR MADE EXAMPLES

BYBEAU'S

DIMPLE

DESIGN BY BYBEAU

Finding the right light.

DIMPLE was designed by Beau McClellan and manufactured by Climar Lighting for ByBeau. It is the natural progression, the application and adaptation of what we had learnt to fit other situations. Inspiration-creation-inspiration. Necessity may well be the mother of invention - but sometimes invention can prove to have maternal instincts of her own.

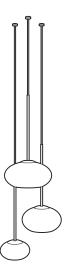




DIMPLE BY BYBEAU

Total freedom of imagination.

A distillation of the spirit and inspiration of our previous works, DIMPLE has been refined to allow for total freedom of imagination. As sensitive to the personality of a space or client as it is to the light of its surroundings, it offers a flexible, modular chandelier system to suit interiors of all sizes - starting from a single pendant through to flowing cascades of individual drops. Allowing a personal exploration of the space, aesthetic and feel of an environment.



Designed for stage, perfect for home.

This ByBeau product offers a truly exclusive experience with complete freedom to customise your design, **every drop** of the chandelier can be configured with a separate **RGBW LED** chip, providing either a single warm white or combination of natural whites where desired. Each of these drops can then be individually controlled via **DMX** to provide a fully personalised, reactive display. It's designed to be flexible, working either with its own control system or with an other already installed.





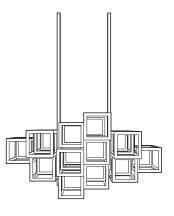
DIMPLE BY BYBEAU

Mesmerizing lights, suspended at the sky.

When switched on, the unique, pioneering two-way mirror-coated finish - available in chrome - unveils an extra interior hand-blown glass ball. This playful approach to the interweaving of art and light captures the whimsy of imagination; transitioning throughout the day, providing a magical twist to the character and narrative of an environment.


DESIGN BY BYBEAU HOSPITALITY 017






Impressive talent.

By bringing together the best know-how from different areas, each project is adapted and manufactured by hand, keeping in mind the clients' needs and wishes. Exclusivity is a reflection of the professionalism that is practiced. The creation process focuses on the employees' efforts, who, in every work, combine the best of each one, obtaining refined solutions in terms of aesthetics, with a refined functional sense.





CUBO

DESIGN BY BEAU MCCLELLAN AND BYBEAU TEAM

Creative vision.

In a classic Portuguese-style environment, light illuminates a path full of stories with a unique authenticity. Offering glimpses of this world, with harmonious touches and details of modern luxury, the concept was conceived by the creative, bold and talented designer Beau McClellan and his team at ByBeau Studio.

Elegance in the making.

The design of this lamp is based on cubic geometric forms that bring together new lighting concepts. The duality between the matt and high-gloss finishes result in an elaborate composition that embodies a deconstruction of the modules, frozen in time. Through the nobility of brass, the end result presents a perfect symbiosis between light and shadow.



SATURNO



Whenever is required a distinct design.

This is the ideal time to fall in love with simple lines and bronze hues. The piece brings out a touch of desire in the space, asserting itself as a stately piece with distinct uniqueness. Ideal for prominent spaces, restaurants, bars or hotel lobbies.

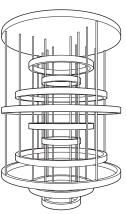


PROJECT Hotel EPIC Sana Luanda - Angola

DESIGN

Climar Lighting

Surface mounted luminaire composed of 10 rings, with measures between **Ø600mm** and Ø1800mm, in aluminium painted in **bronze**, with **60W** total power. Chandelier overall dimensions Ø1800mm with 2570mm height.





KOBBER-02

Orbiting copper rings of light.

Imposing chandelier with three magnificent rings and lighting flowing from small light points. All the copper rings are linked together to form a unique shape, that can be transformed by slightly rotating each ring. The varnished finish gives this copper chandelier a true sense of luxury. This bespoke chandelier can be customised to fit your interior design project.



PROJECT

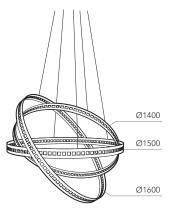
Adega Vale D´Algares Vila Chã de Ourique - Portugal

DESIGN

Climar Lighting

 ${f M}{f O}{f Q}$ - Minimum Order Quantity 2 units

Suspended luminaire composed of 3 orbiting rings, Ø1400mm, Ø1500mm and Ø1600mm measures, in varnishedcopper, with 278 G9 LED lamps of 40W maximum power.









KOBBER-03

Suspended luminaire composed of 3 horizontal rings, Ø1000mm, Ø1500mm and Ø2000mm measures, in varnished copper, with 280 G9 LED lamps of 40W maximum power. Chandelier total height is 2000mm.



Imposing rings of light.

KOBBER circular chandelier is composed by three rings with lighting flowing from small light points. With a varnished copper finishing, this bespoke chandelier can be customised to fit your interior design project. A true example of high-quality craftsmanship, this classic chandelier features three parallel rings and an extremely balanced design. Ideal to use as a modern dining room lighting fixture or as entrance lighting.

POP-UP



It pops into your eyes.

Chandelier combining design with the aged brass finish to generate the lighting that accentuates, differentiates and enhances the character of any room. Characterized by a handmade structure with brass tubes carefully combined to form a geometric design. With 84 tubes arranged in a rhythmic pattern and an extremely balanced design, this classic lighting design gets even more beautiful when you see the light flowing from its tubes. This luxurious chandelier is ideal for refined living rooms or grand halls.



PROJECT

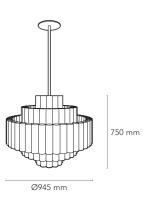
L'Oréal Paris Lisboa - Portugal

DESIGN

Climar Lighting

MOQ - Minimum Order Quantity 3 units

Suspended luminaire composed of 84 tubes, measuring Ø63mm, in aged brushed brass, with 13 E27 LED lamps of 60W maximum power.



AMELIE



Balance and Elegance.

AMELIE suspension lamp is a very functional lighting that will add beauty and a classical touch to your interior design. Handmade in aluminium, the body is covered by a gold finish with opal glass globes providing soft diffused light. Ideal to use as a dining room lighting fixture or as an entrance lighting, AMELIE has a special appeal that won't go unnoticed.

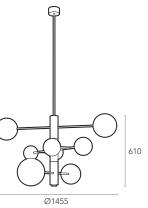



DESIGN

Climar Lighting

MOQ - Minimum Order Quantity 4 units

Suspended luminaire composed of 3 horizontal arms, in aluminium painted in **golden colour**. With opal glass spherical elements with measures of Ø140mm, and Ø200mm, illuminated with 8 G9 LED lamps of 40W maximum power. Chandelier total height of 1610mm.





DESIGNClimar Lighting

MOQ - Minimum Order Quantity

composed of 3 grouped modules, in aluminium painted in golden colour. With opal and crystal PMMA diffuser, illuminated with LED technology, with temperatures of 2700K, 3000K or 4000K and 105W (3×35W) total power.



DYNASTY



Decorative Trilogy.

Imposing chandelier with three suspended elements in an exuberant combination. The aluminium structure covered by a gold-plated finish gives the chandelier a true sense of luxury. Since it is a bespoke lighting design, every feature can be altered to meet your expectations and requests. DYNASTY is the perfect lighting fixture for the entrance of a luxurious hotel or framed in a wide space.

LUSH

All majestic places deserve lux.

Bespoke chandelier with handmade structure in stainless steel and an intricate design pattern, covered by a chrome or gold-plated finish. The silk lampshade is fitted with an opal diffuser for homogeneous light emission and comfortable environments. It's possible to customize this suspension lighting in any shape, dimension or finish, as well as in the texture and colour of the lampshade, to give each environment a reassuring and unique identity. LUSH is the perfect customisable chandelier for a luxurious lobby at a five-star hotel.







PROJECT

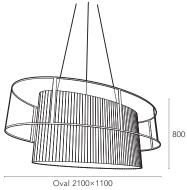
Hotel Conrad Quinta do Lago - Portugal

DESIGN

Climar Lighting

 $\ensuremath{\mathsf{MOQ}}$ - Minimum Order Quantity

Suspended luminaire composed of an **oval** chrome exterior structure, with an exclusive pattern, and a white pongé silk lampshade centre, illuminated with **8** E27 LED lamps of 60W maximum power.



GOCCIA

Glass in its most organic form.

Extremely elegant and exuberant chandelier. With a stainless steel plate as support, this piece consists of randomly suspended glass balls, all different as a result of the manual glass blowing process employed.

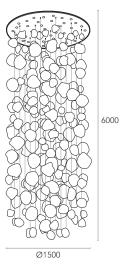
All the brightness of the piece is struck in the impact of the LED light in the glass balls, creating beautiful visual games of light.

A true example of high-quality craftsmanship, GOCCIA is a bespoke lighting design where every feature can be altered to meet your expectations and requests. GOCCIA has the potential to become the centrepiece in large spaces with high ceilings.





Surface mounted luminaire composed of a **chrome** structure, illuminated with **72 LED technology** spots with a 5000K colour temperature and 144W total power. Suspended to the structure are steel cables with hand-blown crystal glass balls with three organic dimensions (Ø140, Ø200, Ø250mm) that produce several light reflections.



ARRANGEMENTS



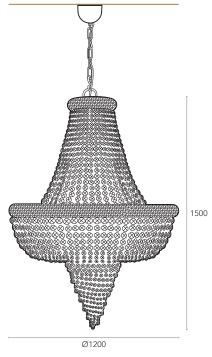






DESIGN Climar Lighting

Suspended luminaire composed of a ${\it chrome-plated}$ **brass structure**, illuminated with 24 E27 LED lamps of 60W maximum power. Attached to the structure are $\ensuremath{\text{crystal}}$ $\ensuremath{\text{glass}}$ chains that give shape to the chandelier and produce distinct light reflections.



DREAM

Elegance and exuberance.

DREAM chandelier is a striking blend of vintage elegance and bold silhouettes. The chrome plated brass frame is draped in cascades of shimmering precision cut glass crystals of different sizes and shapes which reflect the lights beautifully for a glamorous elegance. Chrome ceiling cup with high strength chain suspension that can be adjusted for different ceiling heights. A true example of high-quality craftsmanship, this classic chandelier will make a magnificent centre piece to any large living room or hallway.



Combining elegance, simplicity and technology.


CRISTAL LOVE creates a design statement for contemporary and traditional interiors.

This pendant lamp is characterized by the perfect fusion of materials as varied as crystals mounted on a chromed plated brass structure and LED lighting. The elegance and exuberance of the luminaire arise from the randomly suspended light rings in unobtrusive steel cables and the ability to be used either individually or in combination of several rings. CRISTAL LOVE is an exquisite handmade pendant lamp suited for the most luxurious settings.





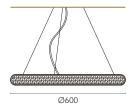


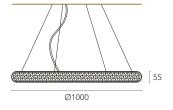


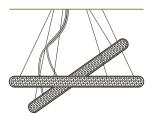
DESIGN Climar Lighting

MOQ - Minimum Order Quantity 4 units

Suspended luminaire composed of a chrome-plated brass ring, illuminated with **LED technology** of **4000K** or **5000K** colour temperatures and $\bf 52W$ (Ø600mm) or **92W** (Ø1000mm) total power. Attached to the ring are crystal glass chains.









An origami of light.

Irregular hexagonally shaped lamp, marked by asymmetrical sharp edges. With a design inspired by origami – the Japanese art of paper folding – this striking multi-faceted pendant lamp emits light at fascinating angles from its many surfaces. Bicoloured finish lamp shade with matt white interior, enhancing the lighting design with a perfect mix of form and function. The homogeneous direct and indirect light distribution will make this unique lighting design suitable to be used in a modern living room design or as a modern dining room lighting.



PROJECT

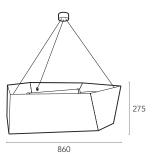
Academia de Ginástica de Guimarães - Portugal

DESIGN

Climar Lighting

 ${f MOQ}$ - Minimum Order Quantity 4 units

Suspended luminaire composed of a **hexagonal** structure, in aluminium painted in **black** and white, and the centre in opal PC, illuminated with **LED technology** of colour temperature 4000K and 28W total power.

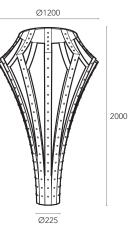




DESIGN Climar Lighting

MOQ - Minimum Order Quantity 3 units

Surface mounted luminaire composed of a chrome structure, where are fixed 10 arms that shape the chandelier, illuminated with 276 points of **LED technology** with colour temperatures 3000K, 4000K or 5000K and **276W** total power.



DIAMOND



Shiny like a diamond.

Sculptural ceiling lamp with very unique details that will certainly capture the attention. This memorable lamp features a chromed finish that combines perfectly with the small LED light points for a true sense of luxury. The stainless steel structure is entirely shaped and assembled by hand. This lighting fixture is the perfect choice for a modern entrance as well as a statement lighting design in a hospitality project. **SOLARIS**



Exquisite piece, a fairy tale chandelier.

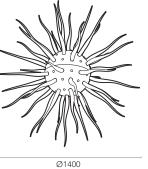
Like something from a fairy tale or from the bottom of the ocean here is SOLARIS. With its unique shape, this exquisite chandelier is entirely made of hand blown glass, a true example of high-quality craftsmanship. It is a memorable lighting fixture, with very unique details that make it the luxurious bespoke design piece that it is. SOLARIS chandelier will certainly capture the attention of your guests.



DESIGN Climar Lighting

MOQ - Minimum Order Quantity 4 units

Suspended luminaire composed of an aluminium base structure and 41 arms with coloured glass finishing, which give the chandelier a sun shape, illuminated with 40 G9 LED lamps of 40W maximum power.



PROJECT

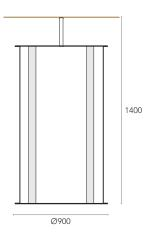
Forum Barreiro Lisboa - Portugal

DESIGN

Climar Lighting


 ${f M} {f O} {f Q}$ - Minimum Order Quantity 6 units

Suspended luminaire composed of an aluminium structure painted in black. With opal PC diffuser, illuminated with LED technology, with colour temperature 4000K and 142W total power.





CYLIX



Simple design with a lot of character.

CYLIX was designed to flood the room with subtle light and cleverly combines understated glamour with stunning design. Voluminous pendant lamp characterized by a handmade structure fitted with curved translucent panels which create exquisite light effects, further enhancing its shape. The varnished standard finish gives the lamp a true sense of luxury, however the finishes can be customised with any other metal or colour to fit your project. CYLIX is the perfect lighting for a luxurious lobby at a five-star hotel, but it also looks amazing in a grand dining hall.


ANAHORY

DESIGN BY JOSÉ AMARAL ANAHORY

Curvy organic, natural forms.

With delicate and curved forms, this unique lighting design was created to be a strong statement piece that cannot go unnoticed wherever it's placed. It is characterized by a stainless steel structure, entirely shaped and assembled by hand, wrapped in a special opaque Lycra. Sizes and colours can be customised upon request to fit your interior design concept. With an extremely balanced design, these sculptural lamps get even more beautiful with the ambient light being casted in all directions. ANAHORY will definitely make a statement in a classic and luxurious hospitality project.





PROJECT

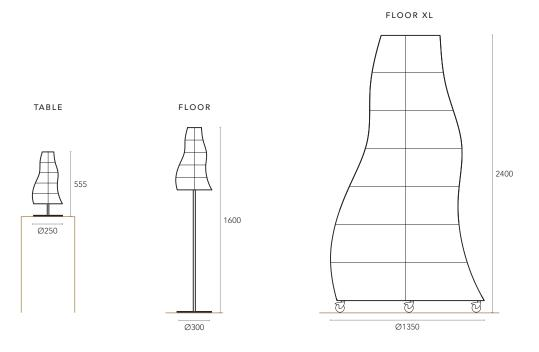
The Oitavos Cascais - Portugal

DESIGN

José Amaral Anahory

 ${f M} \, {f O} \, {f Q} \,$ - Minimum Order Quantity 20 units

Family of **floor** or **table** luminaires composed of brushed stainless-steel structure with anti-reflective **lycra** coating. Table and Floor products illuminated with E27 **LED lamps** of **60W** maximum power. Floor XL product illuminated with **3** E27 **LED lamps** of **60W** maximum power.





STANDARD PRODUCTS



COLLECTIONS


SYN

Primal sin, minimalist and elegant.

The perfect blend of cutting-edge technology and clean lines to create exceptionally flexible situation-based lighting designs. SYN has the choice of distinct versions and different light effects, all producing brilliant, glare-free light for a unique lighting experience. SYN luminaire series integrates brilliantly into a wide variety of room and lighting concepts in the private and commercial sectors. It is available in several standard finishes, which can be customised to any RAL colour of your choosing. Thanks to the latest LED technology it guarantees energy-efficient implementation of all concepts.









FEATURES

MOUNTING

Wall Table Floor

LIGHT SOURCE

LED

3000K, 4000K

WALL

8W – Indirect & Direct Light

TABLE

6W – Direct Light

FLOOR

6W – Direct Light 8W – Indirect & Direct Light

CONTROL

On/Off Bluetooth

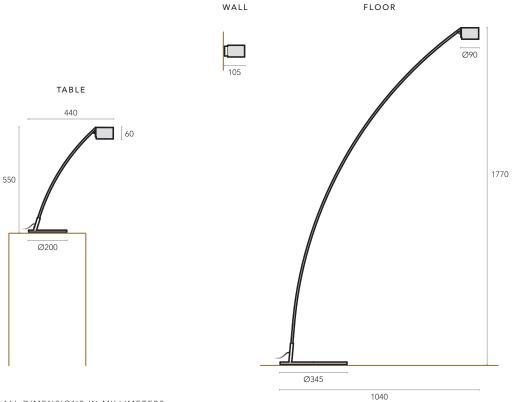
MATERIALS & FINISHING

STAINLESS STEEL BODY

Chrome PVDCopper PVD

ALUMINIUM BODY

○ Matt White● Matt Black



ALL DIMENSIONS IN MILLIMETERS

NIU

Every teardrop is a waterfall.

Beautifully simple and elegant, with a voluminous teardrop shape crafted from smoked glass, the NIU family of lamps will surely create an atmospheric glow in any space. The clean lines and graceful proportions of the teardrop allows the light to "breath" through a blown glass shade creating wonderful effects, while the PVD coated base give an elegant and sophisticated final touch. NIU is a collection of flexible mounting options with a custom feel, consisting of ceiling, wall, table and floor versions, enabling comprehensive lighting design for the living and office environment.









FEATURES

MOUNTING

Suspended Surface Wall Table Floor

LIGHT SOURCE

E27 1× MAX 60W

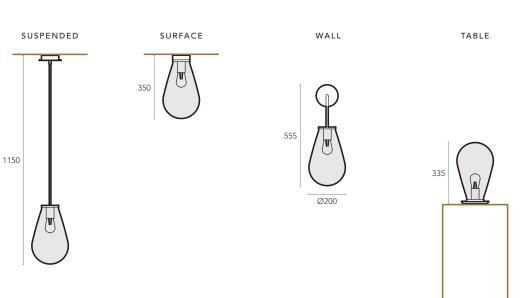
MATERIALS & FINISHING

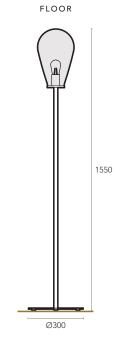
GLASS SHAPE

O Smoked Glass

STAINLESS STEEL BODY

Chrome PVDCooper PVD





ALL DIMENSIONS IN MILLIMETERS





NOA

The beauty of simplicity.

Unites timeless design with simplicity and functionality in one comprehensive system. From the soft diffused light of the opal glass globes to the simplicity of its handmade structures, this luminaire series is consistent in its design and light quality, while providing optimal light solutions for every situation. It is available in a wide range of versions and with a variety of finishes. NOA easily integrates into any modern style decor in residential and public environments.









FEATURES

MOUNTING

Suspended Wall Table Floor

LIGHT SOURCE

LED 3000K, 4000K 1×5W, 2×5W, 3×5W Small C. Cup - External Driver

CONTROL

On/Off ${\sf Bluetooth}$

MATERIALS & FINISHING

BRASS BODY

Chrome

Brushed Brass

ALUMINIUM BODY

O Matt White

Matt Black

GLASS GLOBE Opal Glass

GLASS GLOBE

SMALL





MEDIUM





LARGE



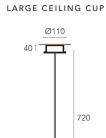


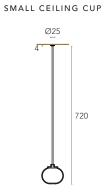
Ø150

All standard globes can be applied on each model.

SUSPENDED

TRIO Ø300 40 720



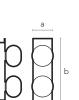






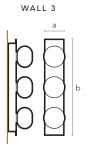
Globe Small ${\sf Medium}$ Large

a × b 110 × 240 130 × 280 150 × 320



WALL 2

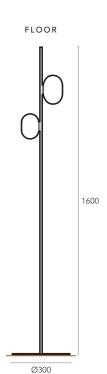
a × b 110 × 340 130 × 380 150 × 420




a × b 110 × 500 130 × 540 150 × 580










SPHERE

Radiant light, delicate balance.

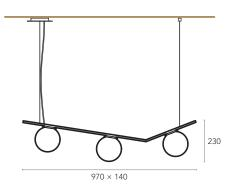
SPHERE collection is a timeless design that will add beauty and a classical touch to your interior design. Composed by an opal glass globe and a brass structure with a warm brushed finish for a true sense of luxury, however the finishes can be customised with any other metal of your choosing. A lighting design based on an opal glass globe providing soft diffused lighting as well as a sense of serene calm to any hallway, living room, or bedroom.



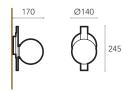


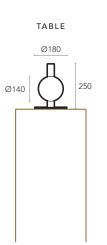


SUSPENDED



WALL





FLOOR



FEATURES

MOUNTING

Suspended Wall Table Floor

LIGHT SOURCE G9

Suspended – 3× MAX 40W
Wall – 1× MAX 40W
Table – 1× MAX 40W
Floor – 1× MAX 40W


MATERIALS & FINISHING

BRASS BODY

O Brushed Brass

GLASS GLOBE

Opal Glass



RUBY



DESIGN BY ALBINO MIRANDA

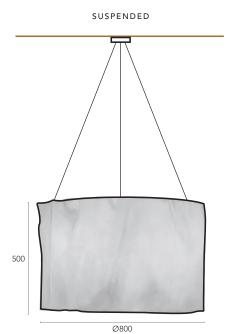
A jewel from the earth.

RUBY is characterized by a unique design, making it imposing as well as bold, suited for the most distinct rooms. Its majestic style, fully adaptable to any interior design, harmoniously combines the fibreglass handmade lampshade with a brushed brass or matt black coated structure. With a sculptural shape and an appeal that won't go unnoticed, the lampshade gets even more beautiful when you see the exquisite light effects created by the fibreglass texture. RUBY collection is the perfect lighting design for the most luxurious settings you can think of.



074 HOSPITALITY DESIGN BY ALBINO MIRANDA





MOUNTING

Suspended Table Floor

LIGHT SOURCE

E27 Suspended – 3× MAX 60W Table – 1× MAX 60W Floor – 3× MAX 60W

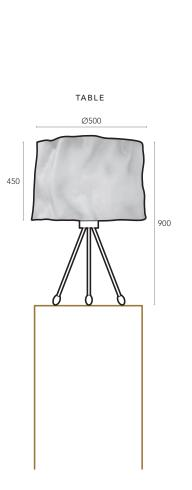
MATERIALS & FINISHING

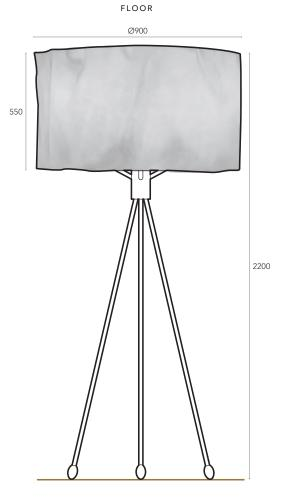
BRASS BODY Brushed Brass

LAMPSHADE

Translucid Fiberglass

 $\ensuremath{\mathsf{MOQ}}$ - Minimum Order Quantity 6 units






DOURO


DESIGN BY ÁLVARO SIZA


Unique style with an inspiring and comfortable light.

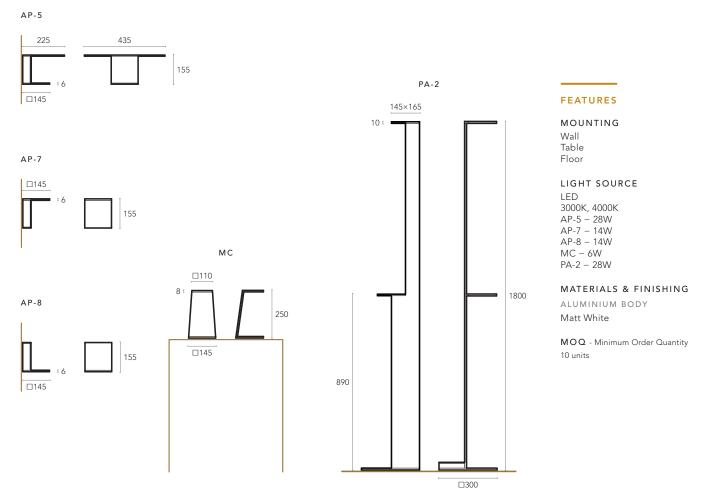
Expressive contemporary collection with minimalist modern lines elegantly blending simplicity with LED technology. The DOURO product line has a stylistic purity that has been designed to ensure a strong architectural presence, while creating relaxed and warm atmospheres in hotels, restaurants and indoor walkthrough areas. Featuring a minimalist design that perfectly suits contemporary interior design concepts, this exquisite collection is entirely handmade in aluminium and is available in a range of designs and sizes.
















STYLUZ



Home with soul, light with style.

Collection of table and floor standing lamps, available in three standard colour sets allowing excellent adaptability to different home and office environments. A sensible combination of noble materials and finishing colours provide the lamps with a luxurious powerful connotation. Nevertheless, keep in mind that this lamp series can be customised to fit your decor needs. The decorative and impressive look of these lamps is coupled with the latest LED technology, guaranteeing energy-efficient implementation of all concepts.





MOUNTING

Table Floor

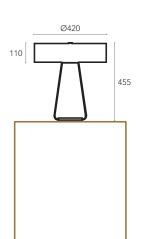
LIGHT SOURCE

LED 3000K, 4000K Table – 17W Floor – 17W

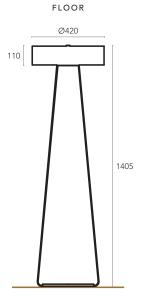
MATERIALS & FINISHING

STRUCTURE Matt White, Matt Black LAMPSHADE Matt White, Matt Black

 \mathbf{MOQ} - Minimum Order Quantity 10 units



TABLE



ALL DIMENSIONS IN MILLIMETERS


TR3


Elegant structure, glamorous light.


Modern and harmonious lamp series easily recognizable by a structure made of three thin tubes, seductively complemented by a silk lampshade. It is available in a wide range of standard finishes, that can be customised to add a more personalised and welcoming atmosphere to your interior design. The table lamp lampshade is topped by an opal acrylic, allowing for a greater visual comfort to the user. TR3 lamp series is available in floor, table and ceiling lamp versions, enabling comprehensive lighting design in any modern style home decor.











MOUNTING

Suspended Bedside Table Floor

LIGHT SOURCE

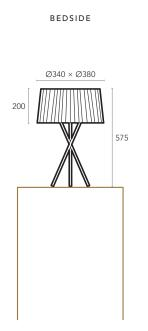
E27 1× MAX 60W

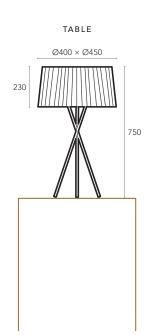
MATERIALS & FINISHING

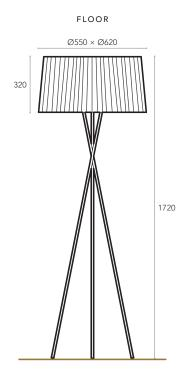
STEEL STRUCTURE Matt White, Matt Black BRASS STRUCTURE Brushed Brass LAMPSHADE White, Black, Red Pongé Silk

 $\ensuremath{\mathsf{MOQ}}$ - Minimum Order Quantity 10 units

SUSPENDED 420 Ø540 × Ø620











MOUNTING

Table Floor

LIGHT SOURCE

Table – 1× MAX 60W Floor – 1× MAX 60W

MATERIALS & FINISHING

ALUMINIUM BODY Gold Painting

LAMPSHADE

Beige Pongé Silk Fabric

 \mathbf{MOQ} - Minimum Order Quantity 20 units



KRIZ



The frames of minimal light.

Modern lamp series with table and floor standing lamp versions. The structure is handmade in aluminium covered by a gold finish, while the lampshade of generous dimensions is in silk. KRIZ family can be customised upon request, adding a more personalised atmosphere to your interior design. It best fits more minimalist environments or hospitality projects.

ARCH



The right light without compromise.

Line of desk and floor standing lamps characterized by a thin, elegant and sophisticated design. With a flat shaped base merging into a curved arm carrying the light source far from the base for greater lighting effectiveness. The floor standing lamp has upper and lower light distribution and is equipped with a lampshade with bottom diffuser and protective top cover for a cosy lighting. The desk lamp version has a swivel lampshade ensuring the most rational light orientation over the working surface.

A timeless aesthetic with remarkably perfect finish, this elegant range of lamps is suited for home and office environments.



MOUNTING

Table Floor

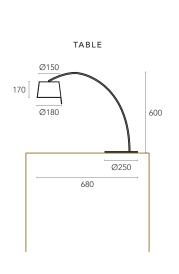
LIGHT SOURCE

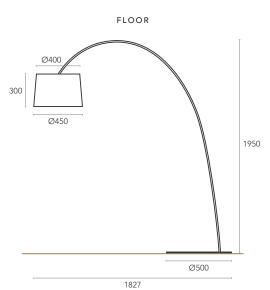
TABLE GX53 1× MAX 40W FLOOR E27 1× MAX 60W

MATERIALS & FINISHING


TABLE/FLOOR STEEL BODY Matt White, Matt Black TABLE LAMPSHADE White, Black Polypropylene FLOOR LAMPSHADE White, Black Piquet Fabric

MOQ - Minimum Order Quantity 30 units





ALL DIMENSIONS IN MILLIMETERS HOSPITALITY 091



MOUNTING

Table Floor

LIGHT SOURCE

E27

Table – 1× MAX 60W Floor – 1× MAX 60W

MATERIALS & FINISHING

BODY

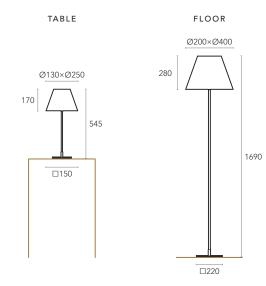
Brushed Stainless Steel

LAMPSHADE


White, Black Schintz

 ${f MOQ}$ - Minimum Order Quantity

50 units



SPAZZO



The basics of contemporary.

A collection of table and floor standing lamps with clean lines and fine details. Its brushed stainless steel structure is perfectly complemented by the black or white schintz lampshade. Both these features can be customised upon request to fit your interior design concept. This minimalist design lighting is ideal for a variety of home decor styles.

VERSITY

Unobtrusive forms, timeless design.

Line of table and floor standing lamps with a minimalist style to suit any contemporary environment. The standard lampshades available combine harmoniously with the structure's brushed stainless steel and can be customised by request to include different fabrics and any other colour of your choosing. VERSITY has upper and lower light distribution which offer a soft lighting, attributing simultaneously a cosy and intimate ambiance to any setting. These modern lamps will add a contemporary style to any project.





MOUNTING

Table Floor

LIGHT SOURCE

E27

Table – 1× MAX 60W Floor – 1× MAX 60W

MATERIALS & FINISHING

BODY

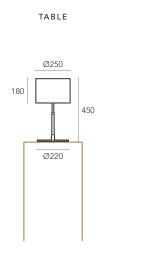
Matt Brushed Stainless Steel

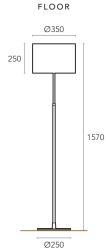
LAMPSHADE

Beige Scal, Red Perc, Black Schintz

 ${f MOQ}$ - Minimum Order Quantity

50 units







MOUNTING

Table Floor

LIGHT SOURCE

E27

Table – 1× MAX 60W Floor – 1× MAX 60W

MATERIALS & FINISHING

BODY

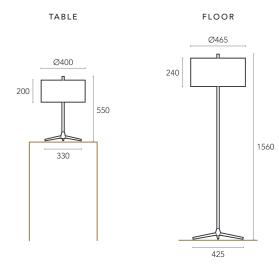
Chrome

LAMPSHADE

Glasgow Raw Fabric

 ${f MOQ}$ - Minimum Order Quantity

50 units



CIVETTA



Slim and stylish.


Collection of table and floor standing lamps with clean and balanced lines. Simple and sober but effective timeless design with a chromed slim structure. Lampshade offering upper and lower light distribution, fitted with a protective top cover providing cosy lighting and remarkably perfect finish. The lampshade can be customised by request to include different fabrics and other colours to fit your interior design concept. CIVETTA lamp series is ideal for a variety of home and hotel decor styles.

MELI

Minimalist shapes, clean lines.

Table and floor standing lamps with straight well defined lines to suit any contemporary environment. With a brushed stainless steel structure coordinated with Schintz fabric lampshades available in several standard colours, which can be customised to fit your decor needs. The use of materials such as stainless steel, adds a touch of sophistication and modernity to the final piece.





MOUNTING

Table Floor

LIGHT SOURCE

E27

Table – 1× MAX 60W Floor – 1× MAX 60W

MATERIALS & FINISHING

BODY

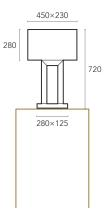
Matt Brushed Stainless Steel

LAMPSHADE

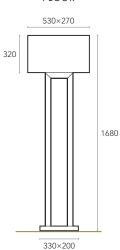
White, Black, Grey Schintz


 ${f MOQ}$ - Minimum Order Quantity 50 units











MOUNTING

Table Floor

LIGHT SOURCE

E27

Table – 1× MAX 60W Floor – 1× MAX 60W

MATERIALS & FINISHING

BODY

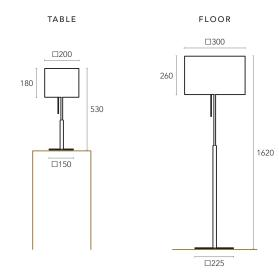
Brushed Stainless Steel

LAMPSHADE

White, Black Schintz Beige Scala

MOQ - Minimum Order Quantity

50 units



EVA



Linear shapes, welcoming aesthetics.

The EVA line surprises with its forms. It is based on a strong and elegant stainless steel flat structure. The choice of lampshades available help to balance the light, creating an intimate and cosy atmosphere. Its steel structure is pleasant to the touch and eases it's framing in any decor. In addition to the standard fabrics available, EVA can be customised upon request to suit your needs.

GRATIA

Classic, timeless characteristics.

Line of floor, table and pendant lamps with a classic style to suit any contemporary environment. With a brushed stainless steel structure and a Rafi 002 (Raffia) lampshade providing both mild and abundant light diffusion, this classic lighting design adds the final touch to any modern style home decor. Table and floor standing versions with pendant switch conveniently located below the lampshade for a quick and easy use.





MOUNTING

Suspended Table Floor

LIGHT SOURCE

E27 Suspended – 1× MAX 60W Table – 1× MAX 60W Floor – 1× MAX 60W

MATERIALS & FINISHING

BODY

Brushed Stainless Steel

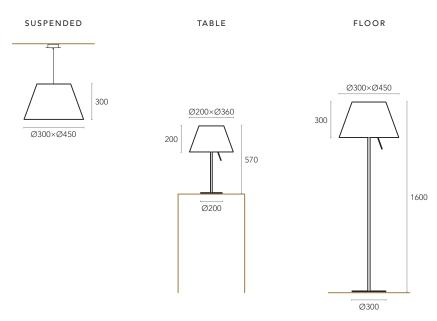
LAMPSHADE


Rafi Fabric

SUSPENDED CEILING CUP

Matt White

 ${f MOQ}$ - Minimum Order Quantity 50 units





MOUNTING

Table Floor

LIGHT SOURCE

E27

Table – 1× MAX 60W Floor – 1× MAX 60W

MATERIALS & FINISHING

BODY

Brushed Stainless Steel

LAMPSHADE

Brown, Beige Versalhe Brown Suedine

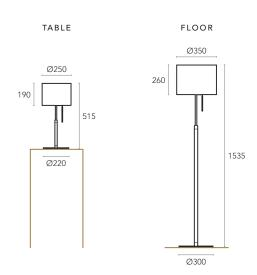
WOOD TUBE

Wengue Wood

STAINLESS STEEL TUBE

Brown Leather Lining

 ${f MOQ}$ - Minimum Order Quantity 50 units



NATUR



Unique details, unusual sights.

Line of table and floor standing lamps, with tube partially covered with wood or synthetic leather and base of brushed stainless steel. The lampshade with its unique patterns, gives NATUR its unmistakable identity and will transmit a sense of elegance and sophistication in every single space. The pendant switch is conveniently located below the lampshade for a quick and easy use. Has upper and lower light distribution which offer a soft lighting, attributing simultaneously a cosy and intimate ambiance to any home decor setting.

CHERRY

Geometric lines and mixed materials.

Simple and sober but effective timeless design. Family of wall and table lamps with clean lines and very unique details. The lampshade fabrics combined with the metallic structure and wood inserts provides a design harmonisation between classic visual appeal and modernity. The lampshades can be customised by request to include different fabrics and other colours to fit your interior design concept. CHERRY lamp series is ideal for the home and hotel environment.





MOUNTING

Wall Table

LIGHT SOURCE

E27

Wall – 1× MAX 60W Table – 1× MAX 60W

MATERIALS & FINISHING

BODY

Brushed Stainless Steel

LAMPSHADE

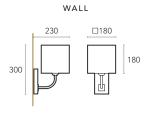
White, Black Schintz

Red Perc

WOOD TUBE

Wengue, Cherry, Oak

 ${f MOQ}$ - Minimum Order Quantity









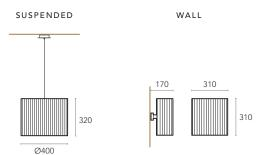
MOUNTING Suspended Wall

LIGHT SOURCE E27 Suspended – 1× MAX 60W Wall – 1× MAX 60W

MATERIALS & FINISHING

LAMPSHADE White, Red, Black, or Beige Pongé Silk DIFFUSER

MOQ - Minimum Order Quantity 30 units



108 HOSPITALITY

MUSE



Silk touches, smooth ambiance.

In pendant and wall mounted versions, MUSE is known for its simplicity and refinement. The smooth silk lampshade lends an elegant and sophisticated touch to the lamp, while the bottom diffuser provides the perfect lighting to the whole surrounding area. In addition to the wide range of standard colours available, MUSE can be customised with any other colour for a more personalised and welcoming atmosphere. These modern, timeless design lamps will add a contemporary style to any interior design project.

FLEX



The effective simplicity, as usual.

Series of wall mounted lamps able to create intimate and cosy environments. FLEX wall lamp is a geometric versatile piece, which can be used in almost any room. The lightness and resistance of the lampshade makes it remarkably long-lasting, completely concealing the wall base structure. It is available in three sizes with lampshade in a careful selection of standard fabrics and colours. Both these features can be customised upon request for a more personalised and welcoming atmosphere. Ideal solution for a variety of home and hotel decor styles.



MOUNTING

Wall

LIGHT SOURCE

E27

Small – 1× MAX 60W Medium – 1× MAX 60W Large – 1× MAX 60W

MATERIALS & FINISHING

LAMPSHADE White, Orange, Blue, Red, Green Perc

 $\ensuremath{\mathsf{MOQ}}$ - Minimum Order Quantity 50 units

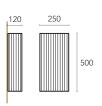




MEDIUM



LARGE






WALL

STONE



Design configurations only limited by imagination.

This lighting design celebrates the inexplicable and inherent beauty of river rocks - seemingly simple, the complexity of their form and how they interact are the result of thousands of years of sculpting by nature -STONE series captivates imagination while providing a warm and inviting tone to any room. Always in combination of large and small sizes, resulting in unique design configurations further enhanced by a carefully engineered LED board designed specifically for this model. STONE is available in four sizes, two wall clearances and several standard colours that can be customised according to your needs and requests.



MOUNTING

Wall

LIGHT SOURCE

LED

3000K, 4000K - 2W

RGBW - 6W

MATERIALS & FINISHING

ALUMINIUM BASE

Matt White

FIBERGLASS COVER

Matt White


Gold

Other colours on request.

${f MOQ}$ - Minimum Order Quantity

10 units

BASES COVERS SMALL MEDIUM 120 410 500 FRONT 510 600 LARGE X-LARGE ВАСК 450 500 700 900



FEATURES BASE COVERS MOUNTING SMALL MEDIUM Wall LIGHT SOURCE 470 530 LED Ø150 3000K, 4000K - 2W RGBW - 6W 900 1310 MATERIALS & FINISHING ALUMINIUM BASE LARGE Matt White FIBERGLASS COVERS Matt White Other colours on request. 580 ${f MOQ}$ - Minimum Order Quantity

10 units

1480

LEAF



DESIGN BY ALBINO MIRANDA

Walls are surfaces of creativity.


LEAF wall mounted luminaire arises as a new idea for the lighting and decoration of interior spaces, based on an expressive design inspired by nature. This lighting design was born from the desire to create a delightful luminaire while achieving excellent diffusion and a soft ambient light. With a strong decorative character whether with the light on or off, LEAF compositions are distinctive in any room. It is available in three sizes for absolute creative freedom, with standard finish in white that can be customised to suit your interior design project.

POZI



Modernism running along the wall.

The POZI is the unique combination of a wall mounted lamp and pendant lamp! It's a beautiful lamp that runs along the wall and stretches its lampshade into the room through an elegant curve and a suspended cable, creating the perfect mood while spreading a soft diffused light. This original light fixture enables you to complete your interior lighting design, giving a stylish, high-quality finish to your home, restaurant or hotel.



MOUNTING

Wall

LIGHT SOURCE

LED

2700K, 3000K, 4000K

5W

External Driver

MATERIALS & FINISHING

ALUMINIUM BODY

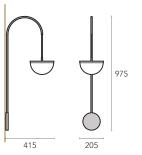
Textured Black

DIFFUSER

Opal Glass

 ${f MOQ}$ - Minimum Order Quantity

10 units





MOUNTING

Wall

LIGHT SOURCE

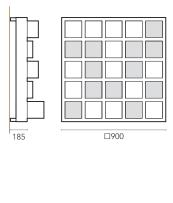
LED 3000K, 4000K 66W External Driver

MATERIALS & FINISHING

ALUMINIUM STRUCTURE Matt White HIGH DENSITY FOAM White

 $\mbox{\bf MOQ}$ - Minimum Order Quantity 5 units





CHESS



The game is on the wall, waiting to be played.

Wall modular lighting system with the ability to be arranged in various configurations, creating distinct and unique designs. It effectively illuminates space whilst bringing light to a new art form. CHESS can be used as a single light source or in groups of several modules for a dramatic effect. This wall modular lighting system uses LED technology and is available in units equipped with high density foam blocks. The ability to "play" with the position of each foam block allows for periodic arrangements and creation of personalised looks.

WAVE



Tides of artistic creation.

A new concept for the lighting and decoration of interior spaces, allowing countless composition possibilities based on a clean and simple design. WAVE blends light functionality with an opportunity for artistic creation, an invitation for interior designers to dress walls. This wall modular lighting system uses LED technology and is available in modules, creating stunning light effects when several units are grouped together.



MOUNTING

Wall

LIGHT SOURCE


LED 3000K, 4000K

MATERIALS & FINISHING

ALUMINIUM STRUCTURE Matt White

 $\ensuremath{\mathsf{MOQ}}$ - Minimum Order Quantity 5 units







SUSPENDED



MOUNTING

Suspended

LIGHT SOURCE

LED

3000K, 4000K

Ø800 – 50W | Ø1400 – 70W

E27

Ø800 – 6× MAX 60W

Ø1400 - 5× MAX 60W

MATERIALS & FINISHING

FIBERGLASS BODY

INSIDE

Gold Painting

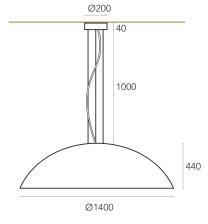
OUTSIDE

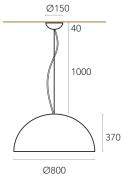
Ø800 - Matt White, Matt Black

Ø1400 - Matt Dark Green

 $\ensuremath{\mathsf{MOQ}}$ - Minimum Order Quantity

4 units







ROCHÉ

DESIGN BY ALBINO MIRANDA

Interior ambience takes on a life of its own.

A large dome shaped suspension available in different colours to create a truly impressive lamp. With the latest in contemporary styling, ROCHÉ pendant features an oversized dome shade, which serves as a dynamic focal point to establish a room's overall look and feel. The ambitious combination of colours creates a truly impressive image while its form creates the illusion that the entire inner surface of the sphere radiates light. With a standard range of finishing colours and cord styles, which can be customised to fit your decor needs, ROCHÉ makes a statement in any space.



DESIGN BY ALBINO MIRANDA

Imposing sculptural shapes.

Feel the true statement of luxury with this impressive pendant lamp, suited for the most exquisite rooms. Its composite fibreglass shade is mounted on a polished brass structure and emits a filtered light which creates beautiful atmospheres and shadows. With a high level of craftsmanship, this unique lighting design is entirely shaped and assembled by hand. FLOWIN will truly shine in a classic dining or living room design or you can even place it in the lobby of a hotel.



MOUNTING

Suspended

LIGHT SOURCE

E27 4× MAX 60W

MATERIALS & FINISHING

STRUCTURE

Brushed Brass

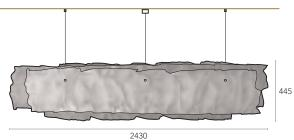
LAMPSHADE


Translucid Fiberglass

MOQ - Minimum Order Quantity

4 units







MOUNTING

Suspended

LIGHT SOURCE

LED 3000K, 4000K 5W, 8W

Recessed - External Driver

MATERIALS & FINISHING

FIBERGLASS BODY

INSIDE

Gold Painting

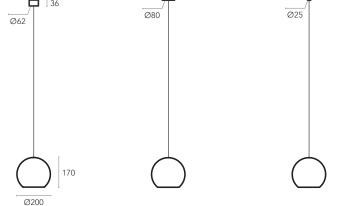
OUTSIDE

Matt White, Matt Black

FEED CABLE

Matt White, Matt Black

 \mathbf{MOQ} - Minimum Order Quantity 10 units



COCO



DESIGN BY ALBINO MIRANDA

Delicate elegance but strong light expression.

COCO pendant lamp gets rid of everything to keep only the essential, with colour taking centre stage. The interior ambience takes on a life of its own with these simple clean shapes and colour contrasts enhanced by LED light sources. When using several lamps to make a composition, the visual effect is just mesmerising. The bicoloured fibreglass body is combined with an unobtrusive suspension of single cable system for a true floating effect. Both these features can be customised to include other finishing colours and different suspension heights. COCO is suitable for integration into any contemporary environment, creating relaxed and warm atmospheres in hotels, restaurants and indoor walkthrough areas.

GRANDI

DESIGN BY MARCO SOUSA SANTOS

Practical simplicity.

An unrivalled example of minimalistic design, GRANDI pendant lamp features clean lines that are a perfect addition to any contemporary room. Pendant lamp composed of an aluminium structure and a polypropylene lampshade available in five versions with different sizes and shapes. The black polypropylene version is white on the inside for a higher reflection coefficient.







MOUNTING

Suspended

LIGHT SOURCE

E27

 $1\times$ MAX 60W

MATERIALS & FINISHING

STRUCTURE

Matt White, Black

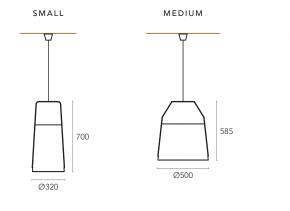
SCREEN

Opal Polycarbonate (Translucent) White Polypropylene Black/White Polypropylene

FEED CABLE

Matt White, Matt Black

 $\ensuremath{\mathsf{MOQ}}$ - Minimum Order Quantity 20 units



LARGE

Ø465

900



MOUNTING

Suspended

LIGHT SOURCE

E27 1× MAX 60W

MATERIALS & FINISHING

ALUMINIUM BODY
Textured White, Black
DIFFUSER
Clear or Opal Tempered Glass

 $\mbox{\bf MOQ}$ - Minimum Order Quantity 20 units







TABRIGA

Evoke warm and soft atmospheres.

An exercise in contrasts, the TABRIGA pendant fuses the classic and the modern, the maritime and the industrial with simple yet up-to-date shapes. The matt black base combined with a clear glass shade provides a balanced design and wonderful light effects. The set hangs from a high strength chain suspension. Both these features can be customised to include other finishing colours and different suspension heights. TABRIGA is a pendant lamp with clean lines and graceful proportions, enabling comprehensive lighting design for the living and office environment.

RAY



Contemporary design and clear lines.

This airy pendant lamp is a classic. Its lampshade is handmade in wood by highly skilled craftsmen and is combined with an unobtrusive suspension that can be customised to allow different suspension heights. The wood provides a soft luminosity for atmosphere and appeal, while the delicate shadows it creates are both beautiful and surprising. A magnificent suspension, sophisticated and very functional, that is equally suited to contract and domestic settings.

MOUNTING

Suspended

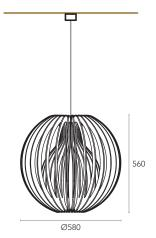
LIGHT SOURCE

E27 1× MAX 60W

MATERIALS & FINISHING

WOOD STRUCTURE Betula Plywood

 $\mbox{\bf MOQ}$ - Minimum Order Quantity 20 units



ALL DIMENSIONS IN MILLIMETERS HOSPITALITY 137



MOUNTING

Suspended

LIGHT SOURCE

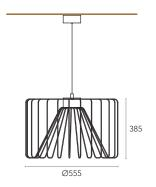
E27 1× MAX 60W

MATERIALS & FINISHING

LAMP HOLDER Matt Black Gold Painting

STEEL WIRING STRUCTURE Matt Black

 \mathbf{MOQ} - Minimum Order Quantity 20 units







Turn any space into a unique location.

VOID looks like a sketch drawn in the air, showing an almost transparent design that adds an avant-garde touch to rooms. Its wire structure filters the light, creating a particular lighting effect in the environment. VOID can be hung individually or as a composition for a unique visual effect. Collection of pendant lamps made of shaped and powder coated steel wire. These stylish lamps are available in three shapes featuring a matt black standard finish, which can be customised upon request to fit your interior design concept.


GARLAND



DESIGN BY CARLOS CASTANHEIRA

Floating light shapes.

A unique lighting design, boasting a high level of craftsmanship, light, technology and shape. GARLAND geometric shape and symmetrical balance will bring a cosy feeling of warmth and harmony into any interior design project. The piece's soft aura complements the pool of light that it casts below and the clean, simple style of its design. It is suspended by a triple cable system that can be adjusted for different ceiling heights. The homogeneous light distribution will make this unique lighting design suitable to be used in any modern style decor in residential and public environments.



MOUNTING

Suspended

LIGHT SOURCE

LED

3000K, 4000K

AMBIENT LIGHT

Small – 35W Large – 70W

DIRECT LIGHT Beam Angles 12°, 24°, 36°

13W

MATERIALS & FINISHING

ALUMINIUM BODY / CEILING CUP

Matt Grey

DIFFUSER

Opal Polyethylene

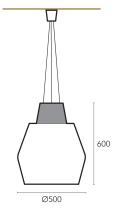
OPTION

Suspension height on request.

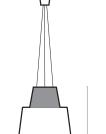
ARRANGEMENTS







SMALL




LARGE

Ø500

ALL DIMENSIONS IN MILLIMETERS

1000



MOUNTING

Suspended

LIGHT SOURCE

E27 1× MAX 60W

MATERIALS & FINISHING

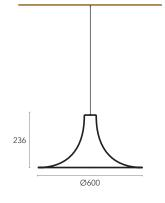
ALUMINIUM BODY

OUTSIDE INSIDE

Matt White Matt White

Matt Black Matt White

Gold Painting Gold Painting







A new take on a classic.


SPELL pendant lamp combines the iconic design with contemporary interior trends. Characterised by clean geometric lines, SPELL expresses its strong personality with an unusual collection of colour combinations which can be customised in multiple other finishes. Due to the light source prominence, we recommend the use of LED $\,$ filament bulbs which match perfectly with the lamp style and accentuate its character.

EDGY



Urban and minimalistic lifestyle decor.

The EDGY pendant lamp is a recreation of the type of lamp used for generations in public areas, workshops and private homes. Featuring a solid and industrial look that perfectly suits contemporary interior design concepts, it is available in several colour alternatives, which can be customised in multiple other finishes. Its lacquered metal lampshade disperses the light in a subtle but spectacular way and will look great when lit with a warm bulb for a softer and inviting illumination. A sophisticated addition to any interior.



MOUNTING

Suspended

LIGHT SOURCE

E27 1× MAX 60W

MATERIALS & FINISHING

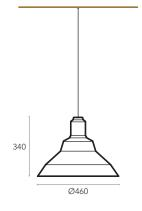
ALUMINIUM BODY

OUTSIDE INSIDE

Matt White Matt White

Matt Black Matt White

Gold Painting Gold Painting



ALL DIMENSIONS IN MILLIMETERS HOSPITALITY 145



MOUNTING

 ${\sf Suspended}$

LIGHT SOURCE

1× MAX 60W

MATERIALS & FINISHING

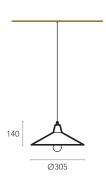
ALUMINIUM BODY

OUTSIDE INSIDE

Matt White Matt White

Matt Black Matt White

Gold Painting Gold Painting





CONE

Light pared down to its essential elements.


CONE is an elegant pendant light that retains the essence of a traditional pendant light fitting while still being wholly contemporary. Featuring a minimalist design that perfectly suits trendy interior design concepts, it is available in several colour alternatives, which can be customised in multiple other finishes. Due to the light source prominence, we recommend the use of rustic style LED bulbs that perfectly match the look of the lamp and accentuate its nostalgic character.

TORCH



Rustic elegance in style and finish.

TORCH circular chandelier is a simple lighting design with a lot of character. It's styled with an imposing ring accented with candelabra sockets to give the fixture a medieval vibe. The TORCH chandelier features a matt black standard finish which can be customised upon request to fit your interior design concept. This chandelier is ideal for bringing outstanding illumination to a dining room table, formal sitting area or any other space that needs to be enhanced with a captivating lighting piece.



MOUNTING

 ${\sf Suspended}$

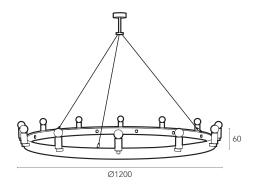
LIGHT SOURCE

E14

E14
Ø800 – 8× MAX 60W
Ø1000 – 10× MAX 60W
Ø1200 – 12× MAX 60W
Ø1400 – 14× MAX 60W
Ø1800 – 18× MAX 60W

MATERIALS & FINISHING

ALUMINIUM STRUCTURE Textured Black





MOUNTING

Suspended

LIGHT SOURCE

G4 6× MAX 20W

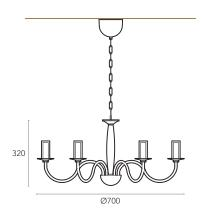
MATERIALS & FINISHING

ALUMINIUM STRUCTURE Glossy White

DIFFUSER TUBES

Inside: Opal Tempered Glass Outside: Clear Tempered Glass

 $\ensuremath{\mathsf{MOQ}}$ - Minimum Order Quantity 10 units



FIORI



The classic chandelier.

Irregular hexagonally shaped pendant lamp, marked by asymmetrical sharp edges. Bicoloured finished (matt white and black) aluminium housing luminaire. Characterized by a high luminous efficiency achieved with the use of LED and the homogeneous diffusion in both directions (direct and indirect light). Luminaires appealing design blends with the LED technology reliability and high energy efficiency. Opal polycarbonate diffuser ensuring glare control.



Lighting enchantment.

Simple yet eye-catching pendant lamp that brings you a timeless design. The soft touch of the silk lining complements the uniform lighting that casts from its bottom diffuser, bringing a cosy feeling of warmth and harmony into any interior design project. The standard colours available can be customised by request to include different fabrics and colours to fit your decor needs. GALERIA is suspended by a triple cable system that can be adjusted for different ceiling heights. This pendant lamp is ideal for bringing outstanding illumination to a dining room, a formal sitting area or any other space that needs to be enhanced with a captivating lighting piece.



MOUNTING

Suspended

LIGHT SOURCE

E27

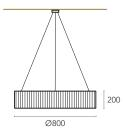
Ø800 – 6× MAX 60W Ø1000 – 8× MAX 60W Ø1200 – 16× MAX 60W

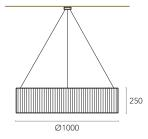
MATERIALS & FINISHING

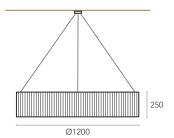
LAMPSHADE Red, Black, Beige or Dark Beige Pongé Silk DIFFUSER

PMMA Opal

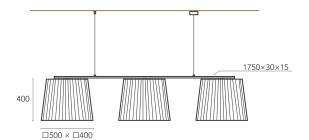
MOQ - Minimum Order Quantity 20 units











MOUNTING

Suspended

LIGHT SOURCE

E27 3× MAX 60W

MATERIALS & FINISHING

LAMPSHADE

Red, Black, Beige or Dark Beige Pongé Silk

DIFFUSER

PVC Natur

 ${f MOQ}$ - Minimum Order Quantity 20 units

MEET



Classic personality for welcoming atmospheres.

Pendant lamp featuring a voluminous lampshade in close dialogue with an upper structure to inject personality into a space. The lampshade guarantees max use of the light source, while offering upper and lower light distribution. It is finished with a bottom diffuser providing cosy lighting and remarkably perfect finish. In addition to the range of standard colours available, it can be customised by request to include different fabrics and other colours to fit your interior design concept. This voluminous pendant lamp is ideal for the home and hotel environment.

ECO



Perfect balance of the traditional.

Harmonious pendant lamp series easily recognizable by a smooth silk lampshade, seductively complemented by a slender tube structure. The lampshade classic appeal lends an elegant and sophisticated touch to the lamp, while the bottom diffuser provides the perfect lighting to the whole surrounding area. In addition to the standard colours and metallic finishes available, both these features can be customised for a more personalised and welcoming atmosphere. A timeless aesthetic with remarkably perfect finish, suitable to be used in a modern living room design or as a modern dining room lighting.



MOUNTING

Suspended

LIGHT SOURCE

E27

Single – 1× MAX 60W Double – 2× MAX 60W

MATERIALS & FINISHING

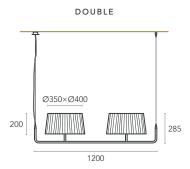
STEEL STRUCTURE Matt White, Matt Black, or Matt Grey

LAMPSHADE Red, Black, Beige or Dark Beige Pongé Silk

DIFFUSER PMMA Opal

 $\ensuremath{\mathsf{MOQ}}$ - Minimum Order Quantity 20 units







FLOOR

SCAPES

DESIGN BY MODO ASSOCIADOS

High-quality lighting for stylish rooms.

Stark and elegant, the SCAPES floor stands upright, balancing on a flat base creating the illusion of floating. The sleek profile lamp uniformly emits a wide vertical beam of light through a specially developed Polycarbonate diffuser designed to soften LED light while maximizing output. It is available in two heights and black textured standard color, which can be customised in multiple other finishes. It is a sophisticated and very functional floor standing lamp that integrates brilliantly into a wide variety of room and lighting concepts in the private and commercial sectors.





MOUNTING

Floor

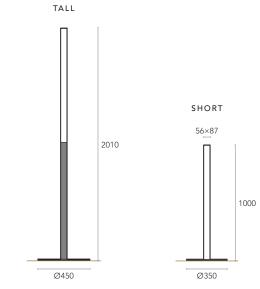
LIGHT SOURCE

LED 3000K, 4000K Tall – 20W Short – 20W

MATERIALS & FINISHING

ALUMINIUM BODY Textured Black DIFFUSER Opal Polycarbonate

 $\ensuremath{\mathsf{MOQ}}$ - Minimum Order Quantity 6 units





MOUNTING

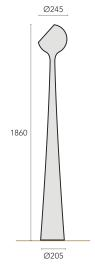
Floor

LIGHT SOURCE LED 3000K, 4000K

MATERIALS & FINISHING

FIBERGLASS BODY Glossy White, Black, Red

 \mathbf{MOQ} - Minimum Order Quantity 4 units



SNUPY



DESIGN BY ALBINO MIRANDA

Elegance that defies imagination.

Combining elegance, simplicity and LED technology, this outstanding floor standing lamp stimulates the imagination in any special corner of your home, creating a warm and subtle atmosphere. Available in three standard glossy finishes - red, black or white - that can be customised with any other colour to give each environment a reassuring and unique identity. With delicate and curved forms, this stunning lamp will bring a new life to your home decor.

SUNSET



See-through lighting.

Floor standing lamp made of shaped and powder coated steel wire, showing an almost transparent design that adds an avant-garde touch to rooms. The metal structure filters the light by creating a particular lighting effect in the environment, while its wire nature means it doesn't block views across the area. In addition to the standard black finish, SUNSET can be customised with any other colour to fit your interior design concept. It's a floor standing lamp that easily integrates into any modern style decor in residential and office environments.



MOUNTING

LIGHT SOURCE


E27

1× MAX 60W

MATERIALS & FINISHING

STEEL BODY Matt Black

 $\ensuremath{\mathsf{MOQ}}$ - Minimum Order Quantity 20 units






TABLE

KLLAVE



Music is in the air...

With design inspired in the musical world, this lamp combines technology and innovation with craftsmanship and metal working tradition. This bedside table lamp with a brass handmade structure features a chromed finish, adding a touch of modernity and making it fully adaptable to any decorative style. Seeing as this is a bespoke lighting design, every feature can be altered to meet your expectations and requests. The unique details and customisation possibilities of the KLLAVE bedside table lamp, making it the ideal choice to be used in a lighting hospitality project.



MOUNTING

Table

LIGHT SOURCE

E27 1× MAX 60W

MATERIALS & FINISHING

BRASS BODY


Chrome


LAMPSHADE

Beige Camelot

 $\ensuremath{\mathsf{MOQ}}$ - Minimum Order Quantity

50 units





MOUNTING

Table

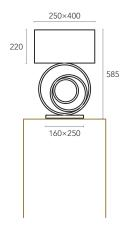
LIGHT SOURCE E27 1× MAX 60W

MATERIALS & FINISHING

STEEL BODY Matt White, Black LAMPSHADE

White, Black Schintz Grey Argent

 ${f MOQ}$ - Minimum Order Quantity 50 units



SWIRL



Spiralling patterns of elegance.


With a design inspired by twisting patterns, this amp combines technology with craftsmanship and metal working tradition. The handmade structure is supported on a weighted base that includes a switch, conveniently located for easy use. It is charmingly complemented by a large lampshade offering upper and lower light distribution, fitted with a protective top cover providing cosy lighting. In addition to the wide range of standard fabrics and finishes available, SWIRL can be fully customised to suit your interior design project. The stylish design provided by the spiral structure will make this unique table lamp stand out in a lighting hospitality project.

BONN 01



Discovery, charm and refinement.

With a strong architectural presence the BONN light works perfectly within interiors that embrace the structure of a building. The structure is handmade in aluminium covered by a gold finish, seductively complemented by a silk lampshade of generous dimensions. This table lamp can be customised upon request to add a more personalised atmosphere to your interior design. It is a table lamp, very hard to miss, with almost 700 mm tall, making it the ideal choice for a classic living room design or in a lighting hospitality project.



MOUNTING

Table

LIGHT SOURCE

E27

1× MAX 60W

MATERIALS & FINISHING

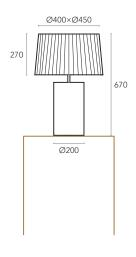
ALUMINIUM BODY Gold Painting

LAMPSHADE

Beige Pongé Silk

 $\ensuremath{\mathsf{MOQ}}$ - Minimum Order Quantity

50 units





MOUNTING

Table

LIGHT SOURCE

E27

1× MAX 60W

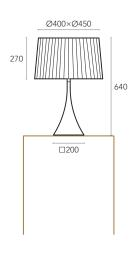
MATERIALS & FINISHING

ALUMINIUM BODY Gold Painting

LAMPSHADE

Beige Pongé Silk

 $\ensuremath{\mathsf{MOQ}}$ - Minimum Order Quantity 50 units



BONN 02



Exclusive value of unique details.

BONN table light is a strong design lamp with distinct features that make it stand out in any room setting. The structure is handmade in aluminium covered by a gold finish, seductively complemented by a silk lampshade of generous dimensions. This table lamp can be customised upon request to add a more personalised atmosphere to your interior design. It is a table lamp, very hard to miss, with almost 700 mm tall, making it the ideal choice for a classic living room design or in a lighting hospitality project.

DUNE



Simple forms, distinct light.

The design of the DUNE table lamp balances the arrangement of simple forms and contrasting materials to create a feeling of lightness and harmony. Handmade in aluminium, the body is covered by a gold finish with an opal glass globe providing soft diffused light. The finish of the structure and base can be customised upon request with any other metal or RAL colour to fit your interior design concept. Is an elegant lighting solution for the home or hospitality sector. DUNE has a unique appeal that won't go unnoticed.



MOUNTING

Table

LIGHT SOURCE

G9

1× MAX 40W

MATERIALS & FINISHING

STEEL BODY Gold Painting

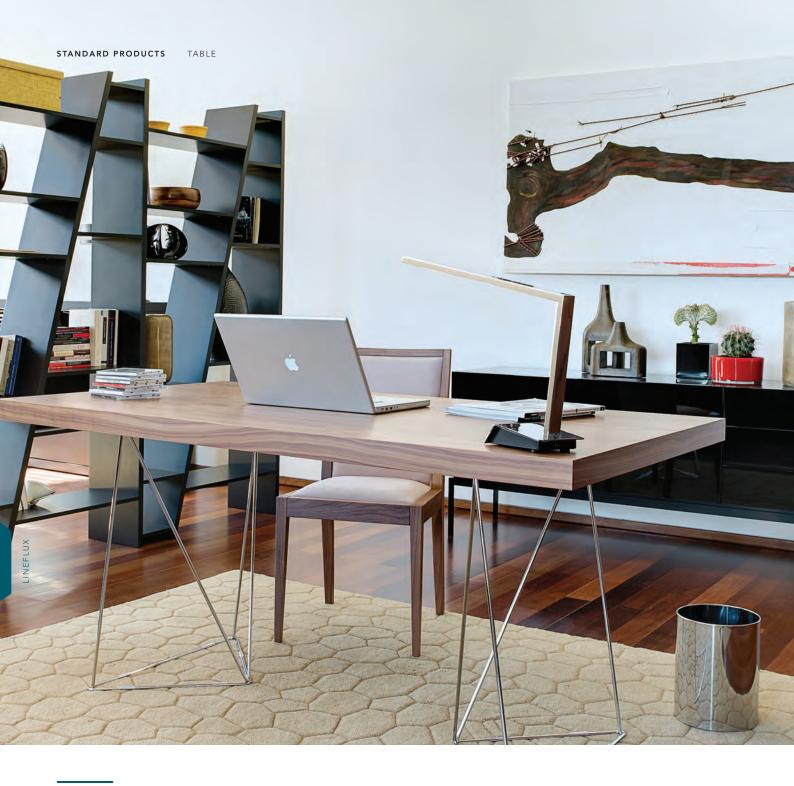
DIFFUSER

Opal Glass

 $\ensuremath{\mathsf{MOQ}}$ - Minimum Order Quantity

20 units





MOUNTING

Table

LIGHT SOURCE

LED

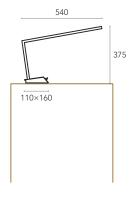
3000K, 4000K

6W (2×3W)

MATERIALS & FINISHING

STEEL STRUCTURE Matt White, Matt Black Chrome

 $\ensuremath{\mathsf{MOQ}}$ - Minimum Order Quantity 20 units



LINEFLUX



The sleek yet understated LINEFLUX task lamp joins modern design and seamless functionality to create a versatile and efficient light. Characterized by elegant straight lines balancing on a chrome mirror weighted base that includes a switch, conveniently located for a quick and easy use. It uses a reliable LED light source, ideal for localized lighting over desks and worktables.


SANTIAGO



DESIGN BY ÁLVARO SIZA

Bold expressiveness.

SANTIAGO is a perfect showcase for how elegant and sophisticated functional design can be. It's a table lamp available in three heights, with an opal PMMA diffuser and a brushed stainless steel structure that can be customised with any other metal or RAL colour to fit your needs. The diffuser guarantees max use of the LED light source, while offering a homogeneous light distribution. The top curved opal diffuser allows light to shine out and illuminate the ceiling, whilst the bottom diffuser provides great lighting effectiveness on working or reading surfaces.



MOUNTING

Table

LIGHT SOURCE

E27

2× MAX 60W

MATERIALS & FINISHING

STRUCTURE

Brushed Stainless Steel

DIFFUSER

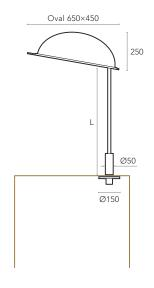
Opal PMMA

DIMENSIONS

L: 700, 830, 1170

MOQ - Minimum Order Quantity

20 units






READING LIGHTS

FLEXILED



Fully directional light.

A LED task light, ironically named to reflect its energy efficiency and functional design. Suitable as bedside table reading light or desk mounted for use in libraries and offices, FLEXILED can also be mounted on the bed head for use as task light in hotel rooms. The luminaire's flexible arm allows adjustment freedom to suit any lighting requirement. Fixes via recessing spike finished with a decorative cover plate. With a wide range of versions and variety of finishes available, FLEXILED is an elegant lighting solution for the home or hospitality sector.



MOUNTING

Bedside Lamp

LIGHT SOURCE

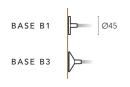
LED 3000K, 4000K Beam Angle 25°, 40° 1W, 2W External Driver

MATERIALS & FINISHING

ALUMINIUM STRUCTURE Matt White, Matt Black BRASS STRUCTURE Chrome Gold

 $\ensuremath{\mathsf{MOQ}}$ - Minimum Order Quantity 20 units

VERSIONS 60 BODY C2] | Ø28 BODY C3 300














MOUNTING

Bedside Lamp

LIGHT SOURCE

3000K, 4000K Beam Angle 25°, 40° 1W, 2W

MATERIALS & FINISHING

ALUMINIUM STRUCTURE Matt White, Matt Black

 $\ensuremath{\mathsf{MOQ}}$ - Minimum Order Quantity 20 units

160

VERSIONS







USB PLUG



SWITCH + USB PLUG (*)

(*) Versions available for left or right bedside.

SOFTLED SF



Endowed with singularity.


Directional LED wall lamp suitable as support reading light or to highlight objects, surfaces or details. Composed by a base that includes a switch, conveniently located for a quick and easy use and a pivoting head allowing to direct the light precisely where it is needed. Light unit with integrated lens optics for a low-glare pinpoint reading light. SOFTLED is an elegant lighting solution for the home or hospitality sector.

SOFTLED RC



Essential presence.

Recessed wall lamp with directional LED light unit, suitable as reading light or to highlight objects. Composed by a base that includes a switch conveniently located for a quick and easy use and a pivoting head allowing to direct the light precisely where it is needed. Light unit with integrated lens optics for a low-glare pinpoint reading light. The unobtrusive structure enables the lamp to blend into the room even when not in use. SOFTLED is an elegant lighting solution for the home or hospitality sector.



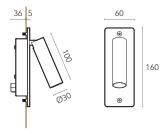
MOUNTING Bedside Lamp

LIGHT SOURCE 3000K, 4000K Beam Angle 25°, 40° 1W, 2W

MATERIALS & FINISHING

ALUMINIUM STRUCTURE Matt White, Matt Black

 $\ensuremath{\mathsf{MOQ}}$ - Minimum Order Quantity 20 units



VERSIONS



ON/OFF SWITCH USB PLUG



SWITCH + USB PLUG (*)

(*) Versions available for left or right bedside.



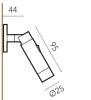
MOUNTING Bedside Lamp

LIGHT SOURCE LED 3000K, 4000K Beam Angle 25°, 40° 1W, 2W External Driver

MATERIALS & FINISHING

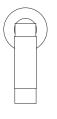
ALUMINIUM STRUCTURE Matt White, Matt Black

 \mathbf{MOQ} - Minimum Order Quantity 20 units





VERSIONS







ON/OFF SWITCH

190 HOSPITALITY

SOFTLED RO



Glare-free, adjustable light.

Deceptively simple in design, the SOFTLED performs the three key functions of reach, adjustability and glare-free illumination. Combining a small and unobtrusive base with a pivoting head that allows to direct the light precisely where it is needed. Light unit with integrated lens optics for a low-glare pinpoint reading light which can be rotated and swivelled, enabling the lighting effect to be easily adjusted. SOFTLED is an elegant lighting solution for the home or hospitality sector.

STAR



Design simplicity and perfect duality.

The STAR elegantly combines ambient lighting with the directional functionality of an LED reading light. Suitable as bedside table reading light which can be mounted on either side of the bed providing a soft, soothing and uniform glow, while its flexible arm enables full adjustability of the beam to illuminate the task at hand. The finishes can be customised with any metal or RAL colour of your choosing, adding a more personalised and welcoming atmosphere to your interior design. STAR is an elegant lighting solution for the home or hospitality sector.



MOUNTING

Bedside Lamp

LIGHT SOURCE

READING LIGHT LED 3000K, 4000K Beam Angle 25°, 40° 1W, 2W

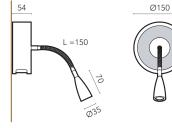
AMBIENT LIGHT LED 3000K, 4000K 3W

MATERIALS & FINISHING

ALUMINIUM STRUCTURE Matt White, Matt Black

DECORATIVE RING Chrome

 ${f MOQ}$ - Minimum Order Quantity 20 units





MOUNTING

Bedside Lamp

LIGHT SOURCE

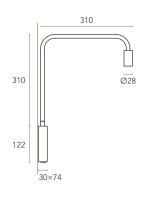
LED 3000K, 4000K Beam Angle 25°, 40° 1W, 2W

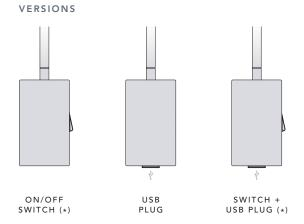
MATERIALS & FINISHING

STRUCTURE Brushed Brass

External Driver

 \mathbf{MOQ} - Minimum Order Quantity 20 units






 (\star) Versions available for left or right bedside.

TAP



Discrete light segments.

Subtle straightforward design, the TAP bedside reading light maintains an architectural purity, but enables the full functionality of a directional LED reading light. Suitable as bedside lamp which can be mounted on either side of the bed, TAP combines a small and unobtrusive base with an adjustable arm, enabling the lighting effect to be easily adjusted. Light unit with integrated lens optics for a low-glare pinpoint reading light. The finishes can be customised with any metal or RAL colour of your choosing, adding a more personalised and welcoming atmosphere to your interior design. TAP is an elegant lighting solution essential at any hospitality project.



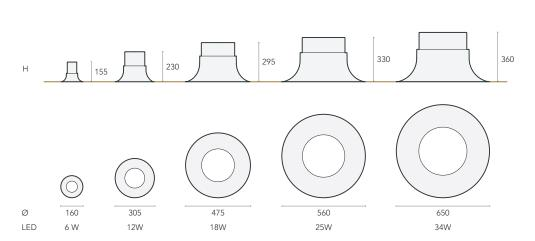
RECESSED

JAZZ



Blends into the room for achitectural purity.

Ceiling recessed-mounted luminaire characterized by its shape and finish, which make it unobtrusive as well as bold and able to differentiate the space in which it is placed. The JAZZ offers a lighting solution suitable for integration with minimal visual impact into any contemporary environment, while creating relaxed and warm atmospheres for hotels, restaurants and indoor walkthrough areas.



MOUNTING Recessed

LIGHT SOURCE LED 3000K, 4000K

MATERIALS & FINISHING

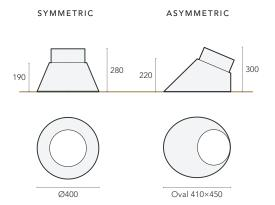
ALUMINIUM BODY
Matt White

DIFFUSER

Opal Polycarbonate

 $\mbox{\bf MOQ}$ - Minimum Order Quantity 20 units





MOUNTING

Trimless

LIGHT SOURCE

LED 3000K, 4000K

MATERIALS & FINISHING

ALUMINIUM BODY
Matt White

......

DIFFUSER

Opal PMMA

MOQ - Minimum Order Quantity 20 units

KNIK



DESIGN BY TIAGO DA SILVA DIAS

Skylight lighting system.


Recessed-mounted luminaire that mimics a skylight, providing a pleasant setting which promises to turn any room into a reference area. The minimalist architectural structure enables ceiling integration with minimal visual impact while the rearward LED position avoids glare, providing a greater sense of visual comfort.

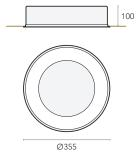
O-LIGHT



Subtle light ring.

Recessed-mounted luminaire with a halo lighting effect around its central disc, for a stylish and contemporary look. The O-LIGHT subtle design easily integrates into the architecture, enabling it to blend into the room even when not in use. It uses the latest LED technology to create a glow of light around the central disc, for a beautiful lighting effect that is also an effective lighting solution. With an appeal that won't go unnoticed, O-LIGHT is ideal for the home or hospitality sector.





MOUNTING Recessed

LIGHT SOURCE LED 3000K, 4000K 21W

MATERIALS & FINISHING


ALUMINIUM BODY Matt White

DIFFUSER


Opal PMMA

MOQ - Minimum Order Quantity 20 units

ALL DIMENSIONS IN MILLIMETERS HOSPITALITY 203



EXTERIOR



MOUNTING

Floor

LIGHT SOURCE

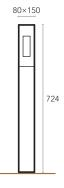
LED 2700K, 3000K, 4000K 5W, 10W

MATERIALS & FINISHING

ALUMINIUM STRUCTURE Textured Brown

DIFFUSER Clear PMMA

MOQ - Minimum Order Quantity 20 units



TREE



DESIGN BY CARLOS CASTANHEIRA

Lighting that blends into the urban environment.

Slender, minimalist design bollard with asymmetric light distribution designed to ensure high visual comfort, while integrating brilliantly with its surroundings. The light from these luminaires is directed downwards and fully shielded above the horizontal providing a comfortable visual guidance suitable for walkways and entrance areas in garden and residential areas. The highest degree of illuminance is achieved in the immediate vicinity of the luminaire. The TREE bollard is available in textured brown standard finishing that can be customised according to your needs and requests.

LUNA



Organic interpretation.

Bold concept that integrates the nobility of the wood pole with the solid presence of the stainless steel inserts, in a bollard that is robust, simple and organic. Lighting system designed for use with LED light sources to ensure high visual comfort and pleasantly uniform light effects. The LUNA bollard is a minimalist design with 360° light emission, providing a comfortable visual guidance suitable for lighting promenades and footpaths in residential areas. These durable and attractively designed luminaires can be used individually or in groups around buildings.



MOUNTING

Floor

LIGHT SOURCE

LED 3000K, 4000K 9W

MATERIALS & FINISHING

STRUCTURE

Brushed Stainless Steel Thermowood

DIFFUSER

Opal Polycarbonate

MOQ - Minimum Order Quantity 20 units





MOUNTING

Wall

LIGHT SOURCE

LED

3000K, 4000K, 5000K 38W, 54W

MATERIALS & FINISHING

STEEL STRUCTURE

Matt Black

DIFFUSER

Opal Tempered Glass

 \mathbf{MOQ} - Minimum Order Quantity 30 units






TEMPLUS

Heritage lighting, modern performance.

Inspired by urban lanterns of the 19th Century, the TEMPLUS collection pays homage to a more historical than modern concept design. This lanterns were developed to re-create the appearance and effect of the traditional gaslight lanterns, updated with LED technology to meet the demands of modern lighting performance - improved light distribution, reduced upwards light emission, reliability and high energy efficiency - while maintaining a nostalgic look. The TEMPLUS lanterns are stylish luminaires which impress by their high-quality materials and craftsmanship, combined with modern lighting technology.



SIGNAGE



MOUNTING

Wall

LIGHT SOURCE

LED 3000K, 4000K 4W

External Driver

MATERIALS & FINISHING

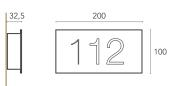
ALUMINIUM STRUCTURE Matt Black Brushed Stainless Steel Brushed Brass

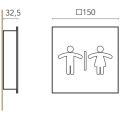
DIFFUSER

Opal PMMA

 $\ensuremath{\mathsf{MOQ}}$ - Minimum Order Quantity 20 units Same base allowing different pictograms.

Other pictograms available on request.





VERSIONS



DOOR









ON REQUEST

SIGNAGE

SIGNAGE




Signage personalized to your needs.


Illuminated signage signs are essential for every commercial building, helping to guide staff, visitors and customers. The presented models are backlit edge-lit signs that work well in any application that requires an elegant architectural signage system. The bespoke nature of the illuminated signage allows the designer the opportunity to personalise it to sit in fully with their overall design and can feature any font, colour, pattern or logo to suit client's style or the graphic design of the hotel. Those also have the added benefit of working as a subtle secondary lighting source, softly illuminating the wall and defining the corridor space.




MIRROR LIGHTS











FEATURES

MOUNTING

LIGHT SOURCE

MATERIALS & FINISHING Mirror Glass

OPTIONS

Demister Function

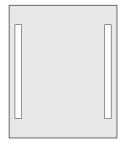
 \mathbf{MOQ} - Minimum Order Quantity 20 units of each model


Dimensions available on request.

MIRRORS

Right light to reveal your true self.

Wall mirrors are essential item's at every bathroom, being the illuminated mirror clearly the best option. Designed specifically for bathroom use, all models have an IP44 rating, suitable for bathroom zone 2 and outside. Those LED mirror can be fitted with built in demister function, to keep the crystal clear whenever you need it. The mirrors combine with a variety of home and hotel decor styles.











A-Z General Index

| A | pag |
|---------------------------------------|-----|
| AMELIE | 028 |
| ANAHORY | 048 |
| ARCH | 090 |
| · · · · · · · · · · · · · · · · · · · | |
| В | pag |
| BONN 01 | 172 |
| BONN 02 | 174 |
| C | |
| | pag |
| CHERRY | 106 |
| CHESS | 120 |
| CIVETTA | 096 |
| COCO | 130 |
| CONE | 146 |
| CRISTAL LOVE | 038 |
| CUBO | 018 |
| CYLIX | 046 |
| D | |
| | pag |
| DIAMOND | 042 |
| DIMPLE | 016 |
| DOURO | 076 |
| DREAM | 036 |
| DUNE | 176 |
| DYNASTY | 030 |
| E | |
| _ | pag |
| ECO | 156 |
| EDGY | 144 |
| EVA | 100 |
| E | |
| Г | pag |
| FIORI | 150 |
| FLEX | 110 |
| FLEXILED | 184 |
| FLOWIN | 128 |
| G H I | |
| 5 11 1 | pag |
| GALERIA | 152 |
| GARLAND | 140 |
| GOCCIA | 034 |
| GRANDI | 132 |
| GRATIA | 102 |

| J | pag |
|-----------|-----|
| JAZZ | 198 |
| | |
| K | |
| | pag |
| KLLAVE | 168 |
| KNIK | 200 |
| KOBBER 02 | 022 |
| KOBBER 03 | 024 |
| KRIZ | 088 |
| | |
| L | рад |
| LEAF | 116 |
| LINEFLUX | 178 |
| LUNA | 208 |
| LUSH | 032 |
| | |
| M | - |
| 14557 | pag |
| MEET | 154 |
| MELI | 098 |
| MIRRORS | 218 |
| MUSE | 108 |
| | |
| N | pag |
| NATUR | 104 |
| NIU | 058 |
| NOA | 062 |
| | |
| 0 | |
| O LIGHT | pag |
| O-LIGHT | 202 |
| _ | |
| P | pag |
| POP-UP | 026 |
| POZI | 118 |
| | |
| 0 | _ |
| OUEFN | pag |
| QUEEN | 040 |
| D | |
| K | pag |
| RAY | 136 |
| | |
| ROCHÉ | 126 |

| S | pag |
|-------------|------------|
| SANTIAGO | 180 |
| SATURNO | 020 |
| SCAPES | 160 |
| SIGNAGE | 214 |
| SNUPY | 162 |
| SOFTLED RC | 188 |
| SOFTLED RO | 190 |
| SOFTLED SF | 186 |
| SOLARIS | 044 |
| SPAZZO | 092 |
| SPELL | 142 |
| SPHERE | 068 |
| STAR | 192 |
| STONE | 114 |
| STYLUZ | 080 |
| SUNSET | 164 |
| SWIRL | 170 |
| SYN | 054 |
| TU | pag |
| TABRIGA | 134 |
| TAP | 194 |
| TEMPLUS | 210 |
| TORCH | 148 |
| TR3 | 084 |
| TREE | 206 |
| V | |
| • | pag |
| VERSITY | 094 |
| VOID | 138 |
| W X Y 7 | |
| V / / \ _ | pag ——— |
| WAVE | 122 |
| | |



Reference Projects







































Five-year guarantee

Climar products are covered by a 5-year manufacturer's guarantee in accordance with the terms of guarantee at www.climarlighting.com.

Information in this catalogue was valid at the time of printing, is non-binding, and should be used for information purposes only. We reserve the right to make changes to our products at any time. For regularly updated data, technical and photometric information, quality certificates and product data sheets please refer to our website www.climarlighting.com.

This catalogue nullifies all previous versions and it may be changed without notice.



Acknowledgements

A Padaria Portuguesa
Academia de Ginástica de Guimarães
BessaHotel Baixa
Arch. Álvaro Siza
Arch. Carlos Castanheira
Catorze 21 Restaurant & Wine Bar
CONRAD Hotel Algarve
NAU - Hotel Governador
PCI - Design Factory Aveiro
Saint-Jacques de la Lande Church
The Oitavos
The Siza House - Taifong Golf Club
XPT - Alojamento e Restauração



Concept / Graphic Design

Climar Lighting

Photo

Climar Lighting

Print

Orgal Impressores

Copyright © Climar Lighting All rights reserved.

03.2020 - First Edition DVM.252.20.1

Made in Portugal

For the latest edition of the Catalogue, please visit www.climarlighting.com.

Climar - Indústria de Iluminação, S.A.

 ${\bf Headquarters}$

Rua Estrada Real, 50 3750-866 Águeda - Portugal

Lisbon Office

Rua Amorim, 2 1950-022 Lisboa - Portugal

t +351 234 690 330 | m +351 915 599 110 e geral@climar.pt

London Office

31 – 35 Kirby Street London EC1N 8TE - UK

t +44 (0)20 7492 1707 | m +44 (0)749 637 8770 e info@climarlighting.co.uk

HOSPITALITY





